
INTERACTIVE MATH GAMES

PowerPoint Games For Any Device



TEACHER INFO:

How it works!

THE INTERACTIVE MATH GAMES IN THIS FILE CAN BE PLAYED ON ANY DEVICE WITH POWERPOINT INSTALLED!

USE THEM FOR WHOLE GROUP WARM-UP/REVIEW GAMES, INDEPENDENT COMPUTER ROTATIONS, OR IPAD TYPE DEVICE GAMES DURING STATIONS.

STUDENTS CLICK THROUGH TO REINFORCE SUMS TO TEN IN ALL 5 GAMES OF THIS FILE.





HOW IT WORKS



IN ORDER TO PLAY, THE GAMES, DOUBLE CLICK TO OPEN.

CLICK "SLIDESHOW" AT THE TOP OF THE PAGE.

CLICK "FROM PEGINNING".


THERE IS ALSO A SHORTCUT BUTTON AT THE TOP THAT HAS A SCREEN AND A PLAY BUTTON FOR A ONE CLICK START!


THAT'S IT! STUDENTS CAN CLICK
THROUGH AND LEARN! EACH GAME
HAS 17-20 INTERACTIVE QUESTIONS.





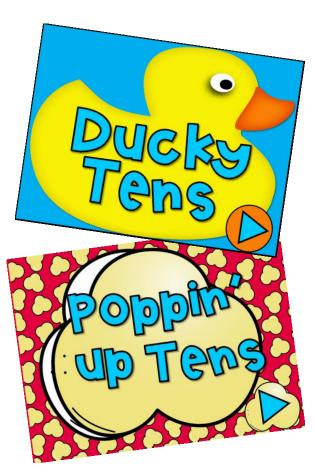
A Peek at the Games!














STUDENTS CLICK THE NUMBERS TO REVEAL WHETHER THEIR THINKING IS CORRECT OR INCORRECT.

FUN SOUND EFFECTS
GRAP ATTENTION!

TIP: TELL STUDENTS TO CLICK THE NUMBERS TO BE SURE THE TOUCH IS REGISTERED IN THE GAME. IF THEY TOUCH OUTSIDE THE NUMBER IT MAY NOT RESPOND.

Licensing:

EACH LICENSE PURCHASED IS FOR A SINGLE CLASSROOM'S USE. GAMES MAY BE INSTALLED IN ONE CLASSROOM ON MULTIPLE DEVICES. IN ORDER TO SHARE THESE WITH ADDITIONAL TEAMMATES OR CLASSROOMS, MULTIPLE LICENSES MUST BE PURCHASED. MULTIPLE LICENSES ARE HALF PRICE AND CAN BE FOUND ON TPT THE SAME WAY YOU WOULD CHECKOUT REGULARLY.

Credits:



