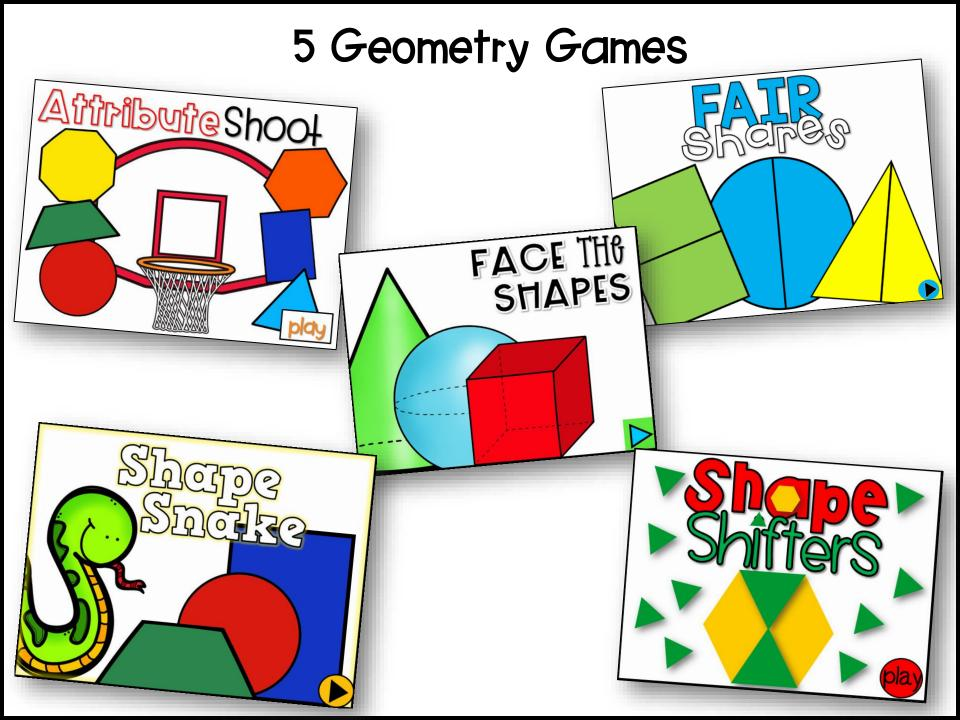

INTERACTIVE MATH GAMES

PowerPoint Games For Any Device







HOW IT WORKS

IN ORDER TO PLAY, THE GAMES, DOUBLE CLICK TO OPEN.

CLICK "SLIDESHOW" AT THE TOP OF THE PAGE.

CLICK "FROM PEGINNING".

THERE IS ALSO A SHORTCUT BUTTON AT THE TOP THAT HAS A SCREEN AND A PLAY BUTTON FOR A ONE CLICK START!


THAT'S IT! STUDENTS CAN CLICK THROUGH AND LEARN! EACH GAME HAS 20 INTERACTIVE QUESTIONS.


TEACHER INFO: How it works!

THE INTERACTIVE MATH GAMES IN THIS FILE CAN BE PLAYED ON ANY DEVICE WITH POWERPOINT INSTALLED! SMART BOARD, COMPUTER OR HANDHELD DEVICE.

USE THEM FOR WHOLE GROUP WARM-UP/REVIEW GAMES, INDEPENDENT COMPUTER ROTATIONS, OR IPAD TYPE DEVICE GAMES DURING STATIONS.

STUDENTS CLICK THROUGH TO REINFORCE MATH CONCEPTS IN FUN GAME FORMAT.





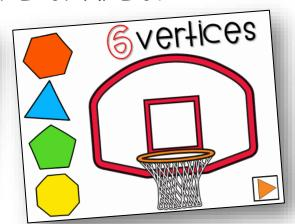
STUDENTS CLICK THE NUMBERS TO REVEAL WHETHER THEIR THINKING IS CORRECT OR INCORRECT.

FUN SOUND EFFECTS
GRAB ATTENTION!

TIP: HAVE STUDENTS CLICK THE CENTER OF THE SHAPES.







Licensing:

EACH LICENSE PURCHASED IS FOR A SINGLE CLASSROOM'S USE. GAMES MAY BE INSTALLED IN ONE CLASSROOM ON MULTIPLE DEVICES. IN ORDER TO SHARE THESE WITH ADDITIONAL TEAMMATES OR CLASSROOMS, MULTIPLE LICENSES MUST BE PURCHASED. MULTIPLE LICENSES ARE HALF PRICE AND CAN BE FOUND ON TPT THE SAME WAY YOU WOULD CHECKOUT REGULARLY.

Credits:



